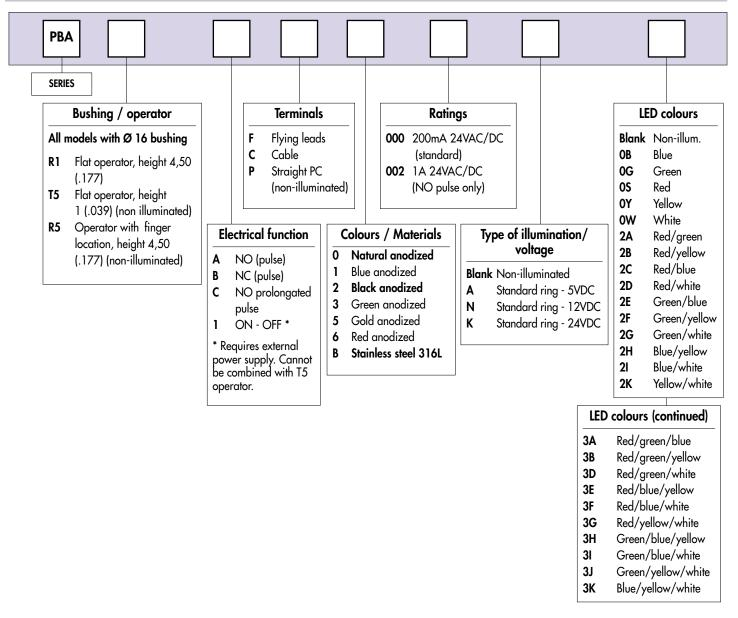
Piezo switches Ø 16 (.630)

Overview



For options not listed above, please refer to our "Custom configurations" pages.

NOTICE : please note that not all combinations of above numbers are available. Refer to the following pages for further information.

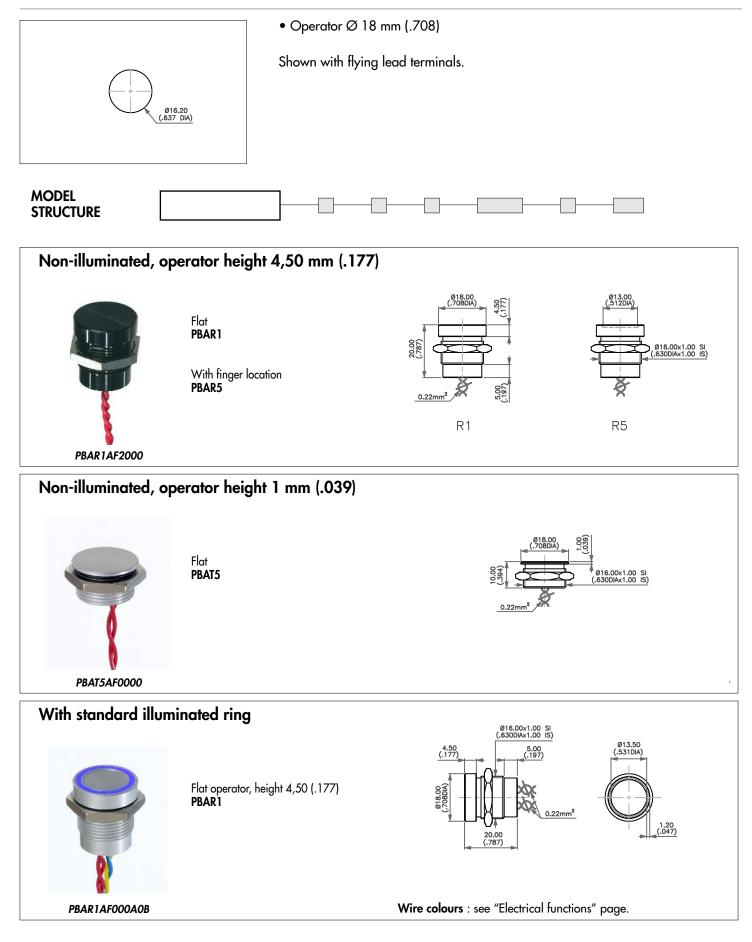
Mounting accessories : standard hardware supplied :1 hex nut U4116 (19 mm ac. flats) and 1 O-ring

Packaging unit : 20 or 40 pieces

∕ị∖

Piezo switches Ø 16 (.630)

Illuminated and non-illuminated



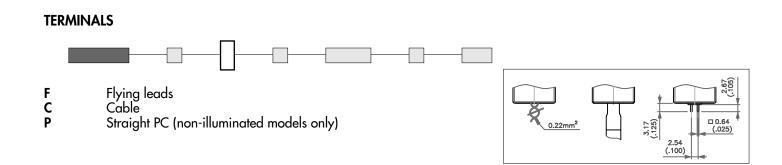
Piezo switches Ø 16 (.630)

Options



- A B
- C 1

NO pulse NC pulse NO prolongated pulse ON - OFF - Requires external power supply - Cannot be combined with T5 operator.



CASE COLOURS / MATERIALS





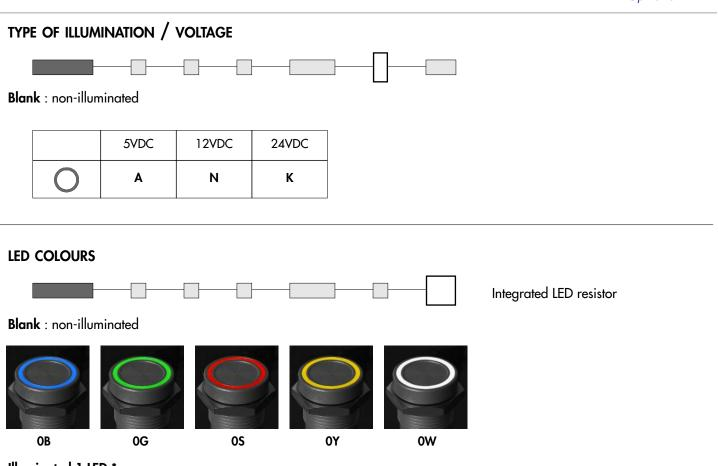




200mA 24VAC or DC (standard) 1A 24VAC or DC (NO pulse only) 000 002

Piezo switches Ø 16 (.630)

Options



Illuminated 1 LED *

OB : blue - OG : green - OS : red - OY : yellow - OW : white

Illuminated 2 LEDs

2A : red/green - 2B : red/yellow - 2C : red/blue - 2D : red/white - 2E : green/blue - 2F : green/yellow - 2G : green/white 2H : blue/yellow - 2I : blue/white - 2K : yellow/white

Illuminated 3 LEDs

3A : red/green/blue - 3B : red/green/yellow - 3D : red/green/white - 3E : red/blue/yellow - 3F : red/blue/white 3G: red/yellow/white - 3H : green/blue/yellow - 3I : green/blue/white - 3J : green/yellow/white - 3K : blue/yellow/white

* LED colour is indicated by the bottom of the product.